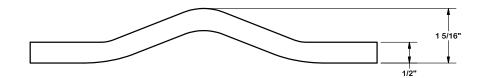
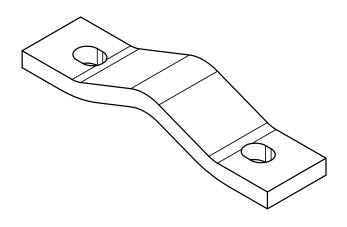
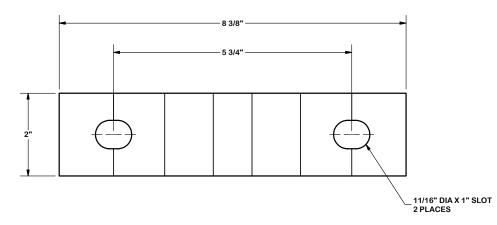
PARTS LIST										
ITEM	QTY	PART NO.	PART DESCRIPTION	LENGTH	UNIT WT.	NET WT.				
1	1	DCP	CLAMP HALF		2.42	2.42				







<u>FINISH:</u> HOT DIP GALVANIZED.

TOLERANCE NOTES TOLERANCES ON DIMENSIONS, UNLESS OTHERWISE NOTED ARE: SAWED, SHEARED AND GAS CUT EDGES (± 0.030") DRILLED AND GAS CUT HOLES (± 0.030") - NO CONING OF HOLES LASER CUT EDGES AND HOLES (± 0.010") - NO CONING OF HOLES BENDS ARE ± 1/2 DEGREE		CLAMP HALF 1/2" THICK, 8-3/8" LONG		SITE 1	Locations: New York, NY Engineering Atlanta, GA Support Team: Los Angeles, 1-888-753-7446 Plymouth, IN Salem, OR Dallas, TX	са
ALL OTHER MACHINING (± 0.030") ALL OTHER ASSEMBLY (± 0.060")	CPD NO.	DRAWN BY KC8 8/21/2012	ENG. APPROVAL	PART NO.	DCP	10
PROPERTARY NOTE: THE DATA AND TECHNIQUES CONTAINED IN THIS DRAWING ARE PROPERTARY INFORMATION OF VALMONT INDUSTRIES AND CONSIDERED A TRADE SECRET. ANY USE OR DISCLOSURE WITHOUT THE CONSENT OF VALMONT INDUSTRIES IS STRUCTLY PROVINETED.	CLASS SUB	DRAWING USAGE CUSTOMER	СНЕСКЕД ВУ СЕК 2/18/2013	DWG. NO.	DCP	F GE